

unity, solidarity, universality

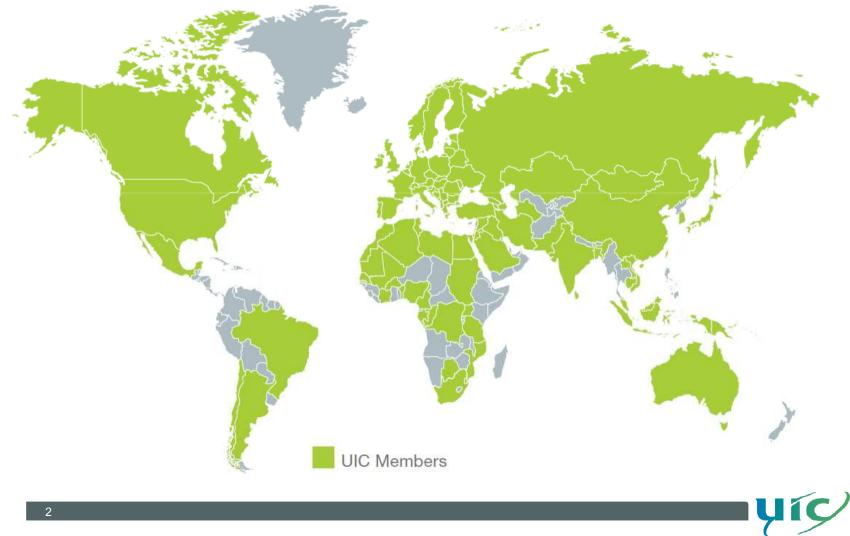
Rail is the backbone of sustainable transport

Environmentally sound, safe and affordable

Nick Craven, 21 June 2013

International Union of Railways (UIC)

200 members worldwide



UIC Mission

Promoting the development of rail transport at world level, in order to meet challenges of mobility and sustainable development



The UIC Declaration for Sustainable Mobility and Transport

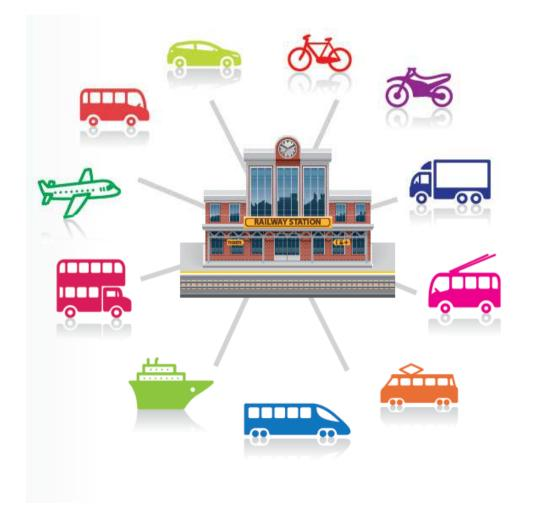
• Objectives

- Sets out UIC vision for sustainable development
- Asks UIC members to make a public declaration and provide regular progress reports
- The declaration has 18 commitments
 - Reduce environmental impacts and improve service to customers and society

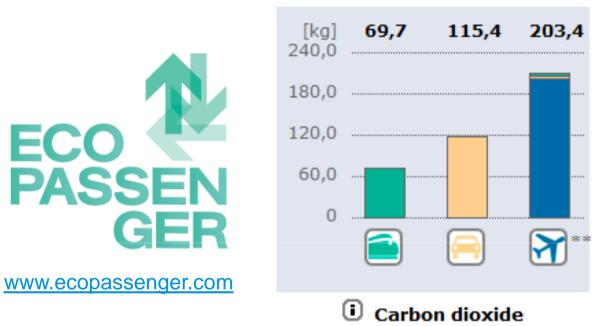


Signed by 50 UIC members, including **Ministry of Railways, China**; **Russian Railways; Indian Railways; JR-East, KTZ, Kazakhstan; Taiwan HSR Corp; all major European railways.**

Rail is the backbone of attractive and sustainable door-to-door mobility



My journey - Paris to Berlin

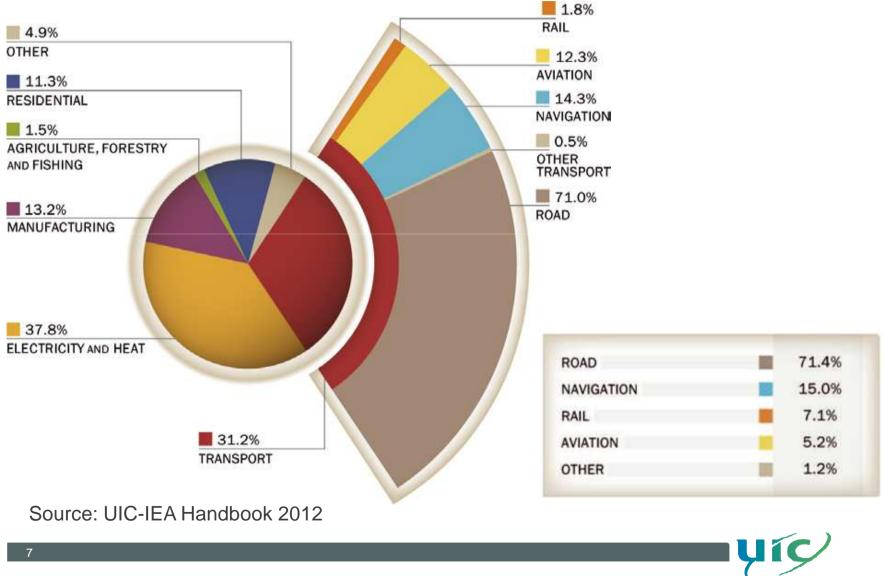


greenhouse-gas, global warming

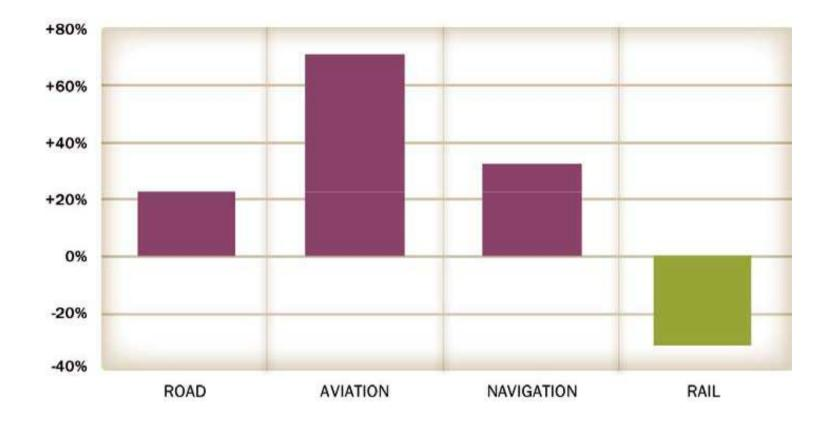
Start/Destination	Details	Duration	Products
	from We, 19.06.13, 20:05 to Th, 20.06.13, 08:28 → Details → Map → Google Earth → sooner → later	12:23	CNL 455
PARIS EST [FR] BERLIN HBF (TIEF) [DE]	Middle class; Diesel EURO 3; → Details → Map	9:07	Car
	Flight from Charles De Gaulle Airport, Paris to Tegel Airport, Berlin.	3:32	Train, Aircraft, Car



EU27 - Total CO2 Emissions by sector



EU27 - Change in CO2 total emissions from fuel combustion by mode, 1990-2009



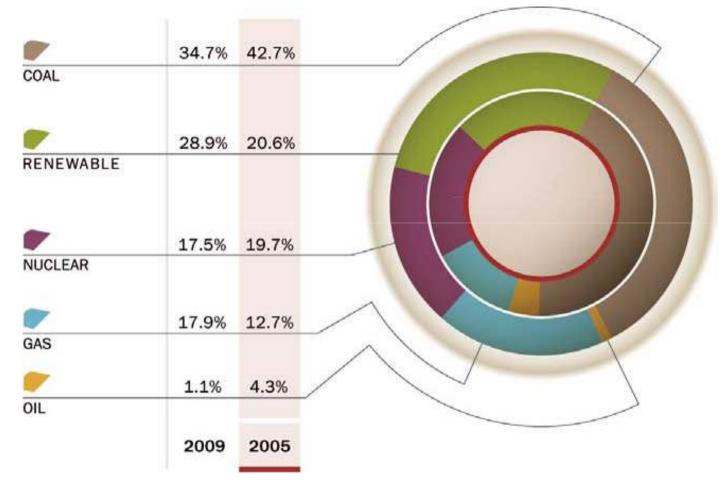
yíc

Source: UIC-IEA Handbook 2012

Specific energy consumption by train, 1990-2009 (kJ/pkm, kJ/tkm)



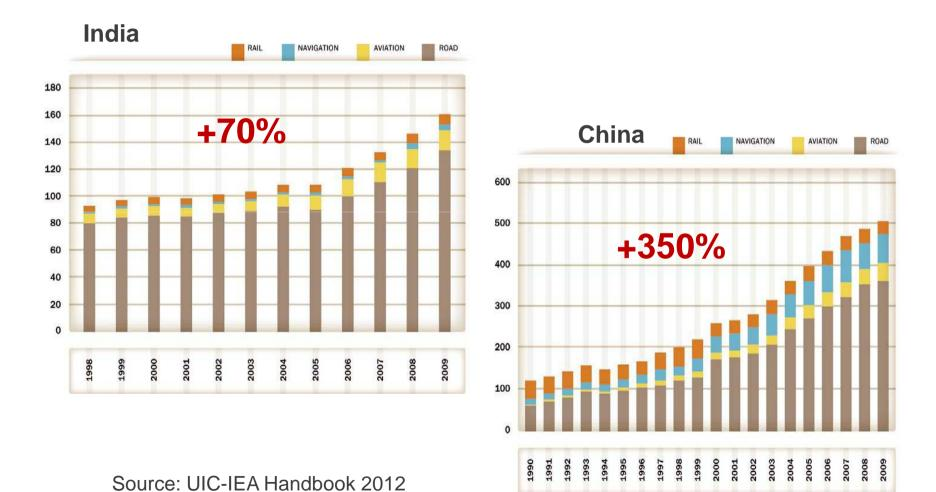
European rail electricity mix, 2005 inside - 2009 outside



yic

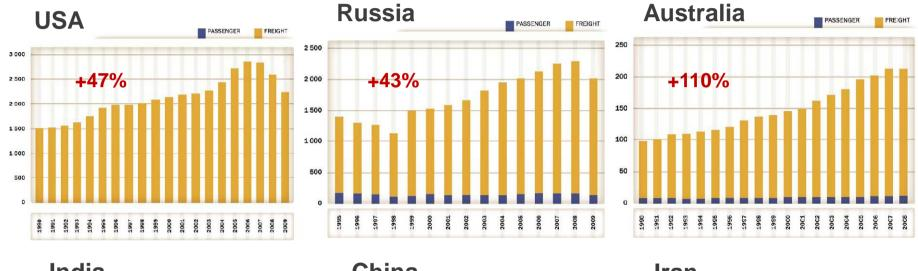
Source: UIC-IEA Handbook 2012

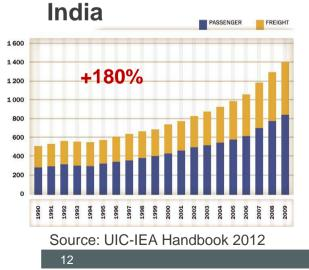
Transport CO2 emissions by mode, 1998-2009 (million tonnes)

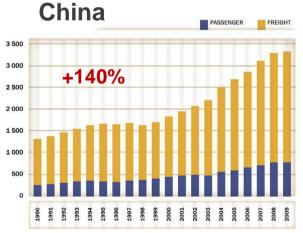


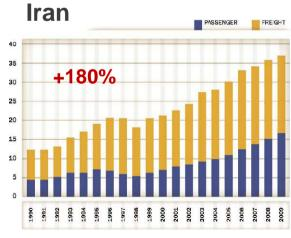
iųíc⁄

Railway activity 1990 – 2009, (billion transport units)



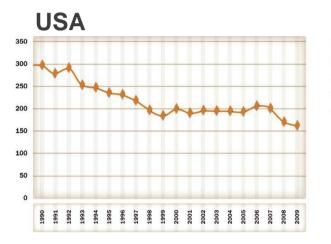


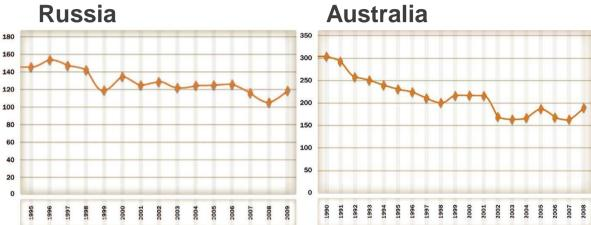


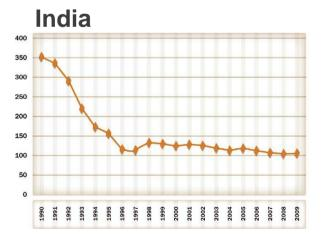


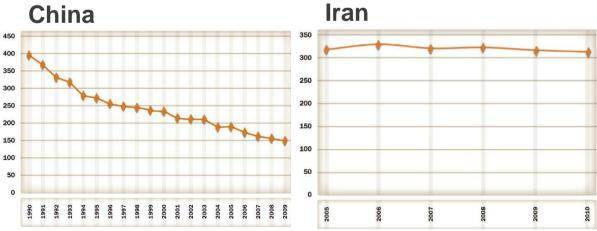
ųíc⁄

Railway specific energy consumption, (kJ/transport unit)



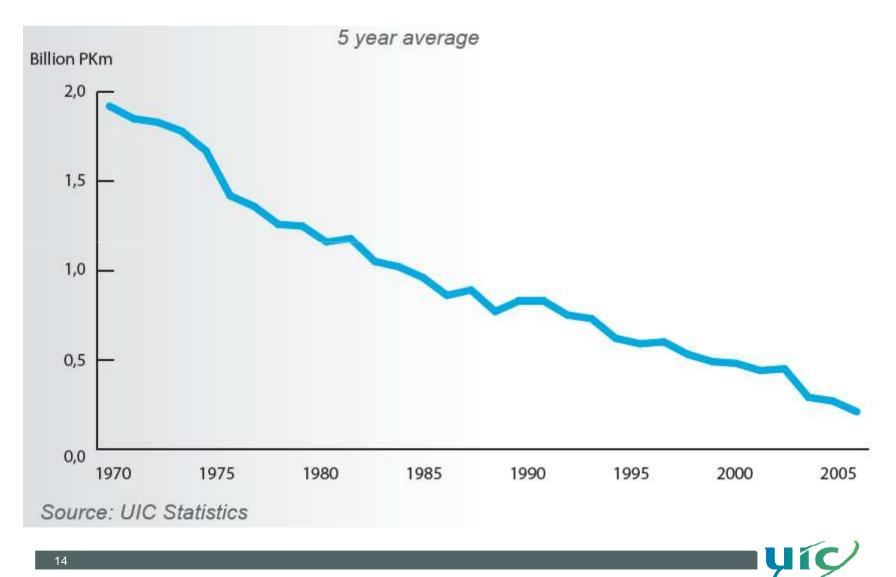






Source: UIC-IEA Handbook 2012

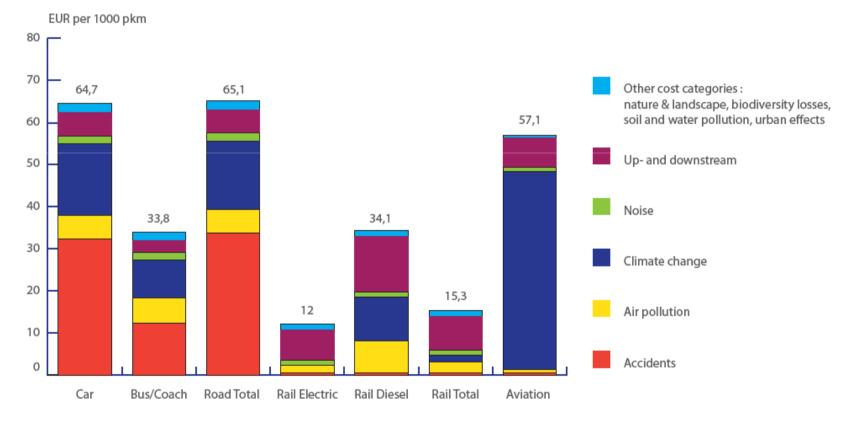
Railway passenger fatalities in Europe per billion PKm



Affordability & external costs

Figure 4: Average external costs 2008 for EU-27: passenger transport (excluding congestion)

without motorcycles and mopeds⁶



Source: UIC External costs study

Yic


■ ■ ■ Thank you for your kind attention

Nick Craven CRAVEN@uic.org

For further information please visit: <u>www.railway-sustainability.org</u>



http://www.uic.org/IMG/pdf/uic_sustainability_declaration_final.pdf

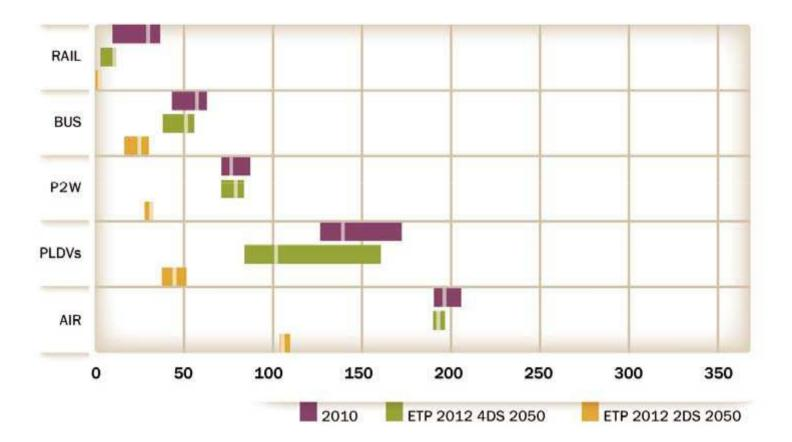


http://uic.org/spip.php?article3005



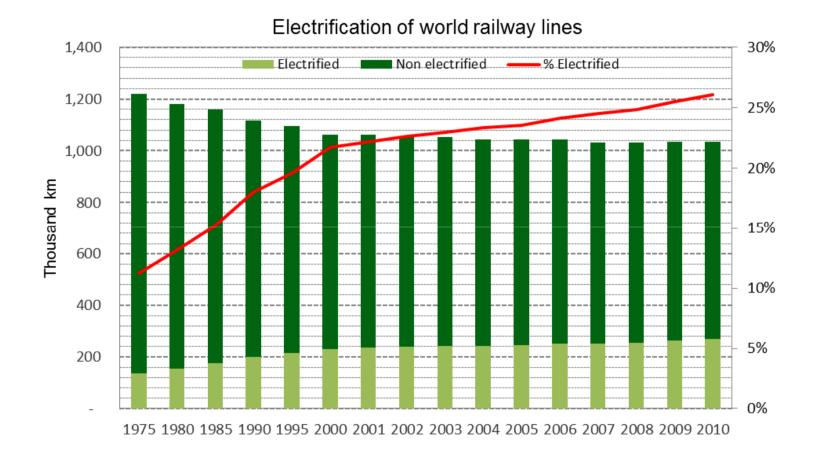
EU27 evolution of the GHG intensity of motorised passenger transport modes,

2010-2050 (WTW gCO2/pkm)



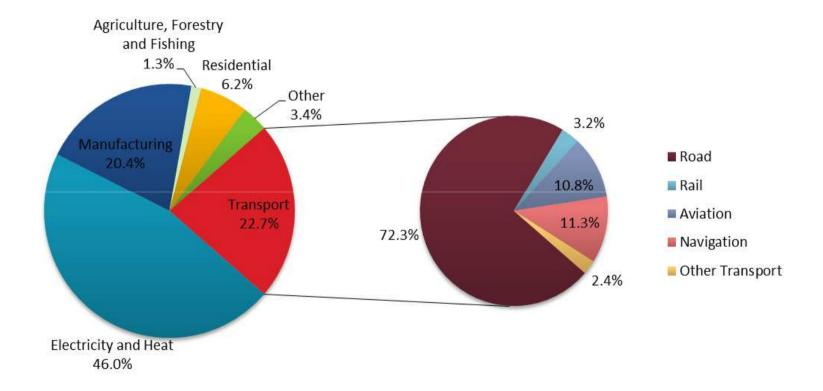
Source: UIC-IEA Handbook 2012

iųic



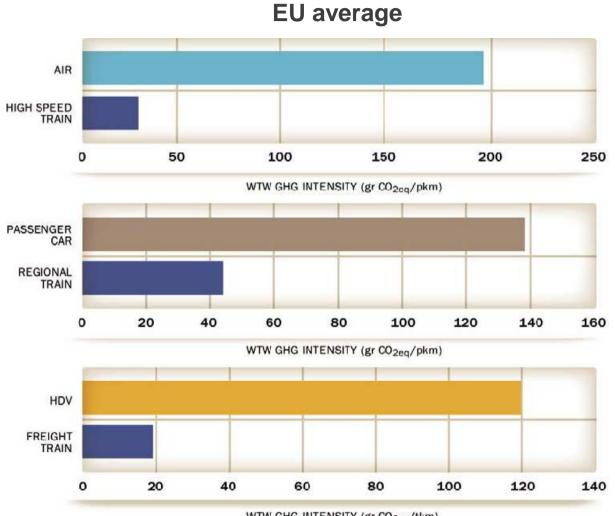


Global CO₂ Emissions from fuel combustion by sector 2010



Source: Elaboration by Susdef based on IEA (2012a), IEA (2012b), IPCC (2006) and IEA (2008).

CROSS INDICATORS: Plane vs highspeed, car vs regional, freight train vs HDVs



WTW GHG INTENSITY (gr CO2eq/tkm)

yic

Source: UIC-IEA Handbook 2012